Annexure A – Detailed Import Process

Apply to be an importer (1)

#### Entity – KEPHIS

Requirements-

- Cover letter It should be addressed to the Managing Director giving a short description of the company.
- 2. Certificate of incorporation/compliance for a local company.
- 3. Company PIN certificate
- 4. 2 copies of ID cards/passport

Timeframe – 10 days to point 2

Note – The application can be submitted physically or sent via e-mail to the headquarters or regional offices. However, applications submitted to regional offices take longer to process as they are forwarded to the headquarters. Pay for quarantine facility audit for propagation materials

## Entity – KEPHIS

Notes – If the trader intends to import plant propagation materials e.g. flower cuttings, they will be required to pay for the quarantine facility audit.

Timeframe – 3 days

Request for training on import certification system (3)

Entity – KEPHIS Plant Inspection unit

Notes – Training is scheduled every Monday from 9:00 a.m. - 11:00 a.m. except on public holidays.

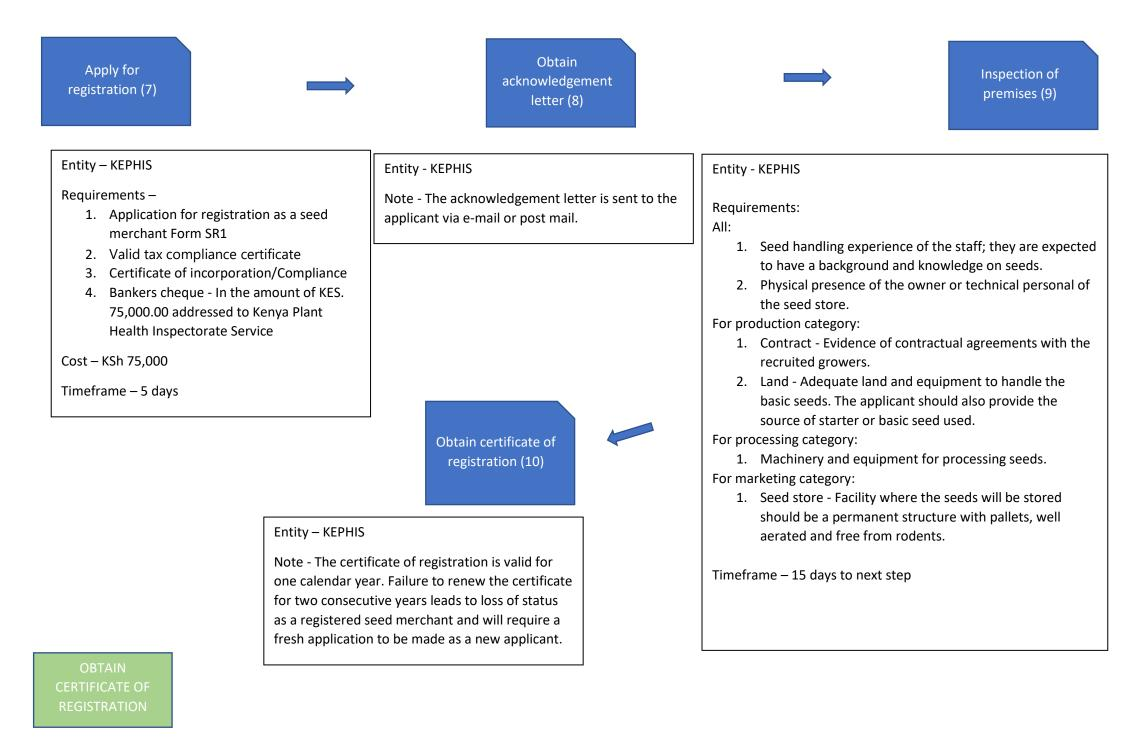
Obtain acknowledgment letter (2) Quarantine facility audit for propagation materials

Requirements -

- 1. List of requirements for open quarantine facilities. The quarantine facility should be located in an isolated site and fulfil the requirements in the checklist which include operation records, be well guarded and hygienic.
- 2. Physical presence of the importer and technical personnel of the facility during the audit.

Note - The quarantine facility audit report is valid for three months.

REGISTER AS AN IMPORTER Obtain user credentials (6) Register online with import certification system (5) Training on import certification system (4)



# Apply for NPT & DUS testing (11)



Obtain invoice (12)

Note - The invoice will detail the fees to be

charged for each seed variety.

Entity – KEPHIS

Timeframe – The waiting time until the National

Performance Trials Committee meeting, varies

from 4 to 5 months depending on the species;

analysed and tested, before results of DUS testing

are released in form of a report, in the minutes of

during this time, the seeds will be planted,

Entity – KEPHIS

#### Entity – KEPHIS

Requirements -

- 1. NPT application form
- 2. DUS application form
- 3. Seed samples

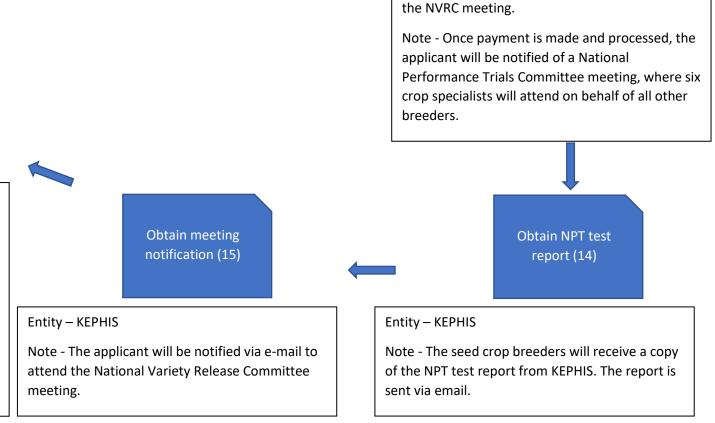
Note - Applications for NPT and DUS testing are accepted and must be submitted within either of the two dates i.e., December 1st - February 15th, or July 15th - August 31st.

> Obtain DUS reporting testing (16)

Entity – KEPHIS

Requirements – Physical presence of breeder

Note - Breeders, who must be present at the meeting to name the new seed variety, will receive a copy of the National Variety Release Committee meeting minutes at the meeting. The minutes will contain the DUS test report. Within 21 days of the NVRC meeting, a gazette notice will be published listing all the new varieties that have been cleared for release into the Kenyan market for breeders to produce. The NVRC meeting is held once a year.



Apply for plant import permit (17)

Entity – KEPHIS (apply online)



Entity – KEPHIS (apply online)

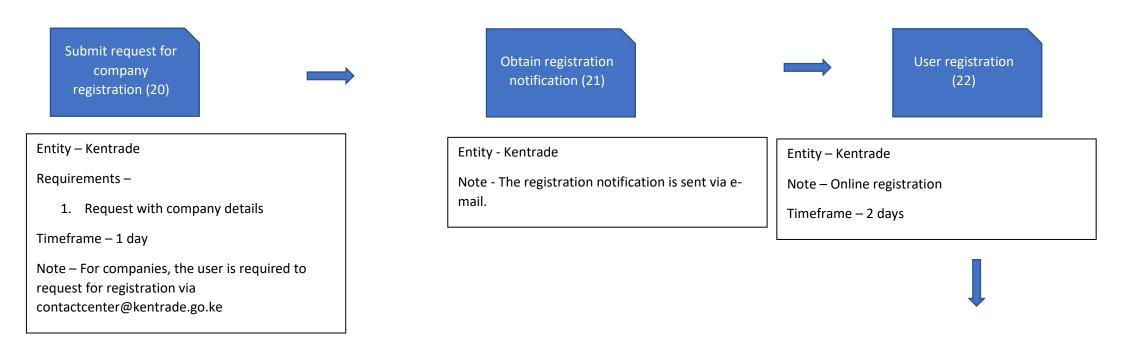
Cost – Kes 800 for plant import permit/KEs800 for high risk consignments

Obtain plant import permit (19)

Entity – KEPHIS (apply online)

Note - The plant import permit can be obtained from any of KEPHIS regional offices. The permit must reach the plant health authorities in the country of origin for strict adherence to Kenya permit requirements.

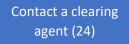
OBTAIN PLANT



Obtain user credentials (23)

Entity – Kentrade

Note - The user credentials are sent via e-mail.



Entity – Clearing agent

Notes – a detailed list of clearing agents can be found at:

https://www.kra.go.ke/en/tax-experts/about-taxexperts/about-tax-experts/customs-tax-agents

> Obtain cargo clearance documents (27)

Entity – Clearing agent

Obtain KEBS consignment document (25)

Entity – Kentrade (online)

Requirements –

- 1. Unique consignment reference
- 2. Import declaration form



Notification of arrival of consignment (26)

Entity – Handling shed

Notes - The client is contacted via e-mail or phone call.

#### PRE-CLEARANCE DOCUMENTATION

Apply for import declaration form (28)

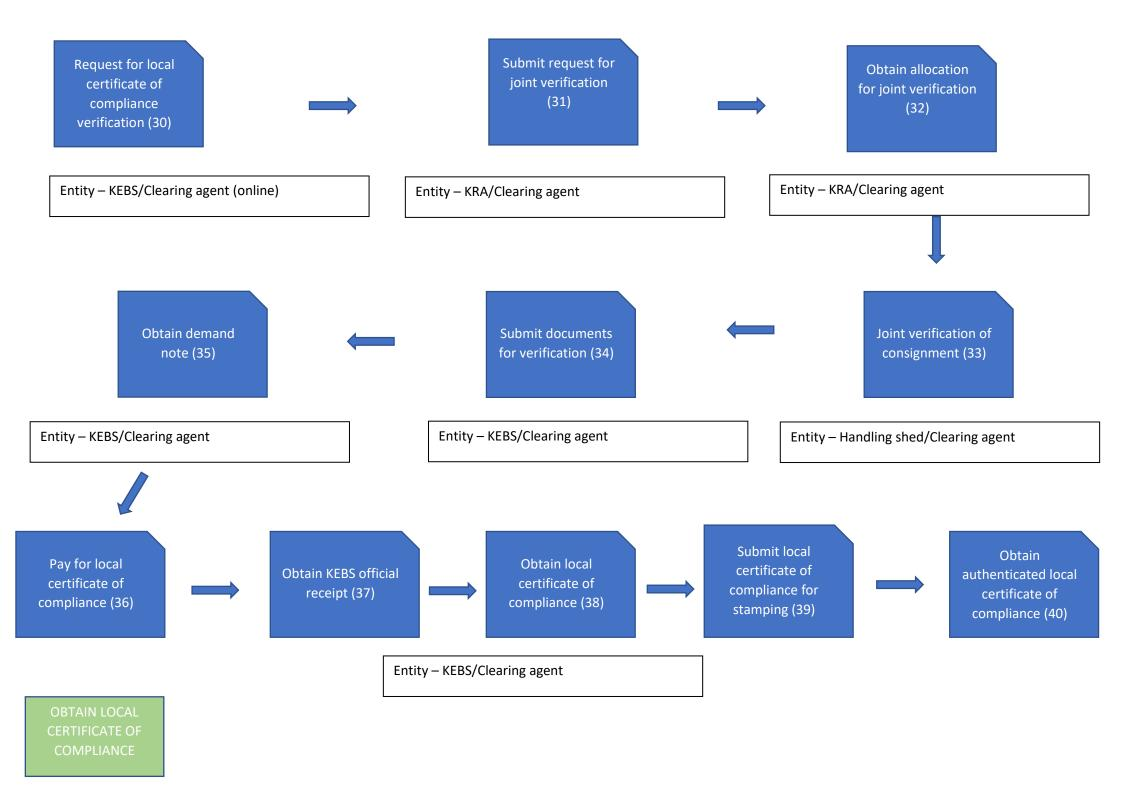
Entity – Kentrade/Clearing agent (online)

Timeframe – 2 days

Obtain import declaration form (29)

Entity – Kentrade/Clearing agent (online)

OBTAIN IMPORT DECLERATION FORM



Submit application for import standardization mark (41)



Obtain import standardization mark (42)

# Entity – KEBS

Reqruirements -

1. Document to be completed

Note - The application form must be filled and submitted in Microsoft excel format. The certificate of conformity (COC) number, import declaration form (IDF) number, unique consignment reference (UCR) number and customs entry number will be required.

Traders are advised to apply for the ISM sticker once the goods have arrived, and the customs entry has been verified and passed by Kenya Revenue Authority (KRA).

OBTAIN IMPORT STANDARDISATON MARK (ISM) Obtain KEBS consignment document (43)

Entity – KEBS/Clearing agent

Note – Apply online

OBTAIN KEBS CONSIGNMENT DOCUMENT Lodge a customs entry (44)

Entity – KRA/Clearing agent

Notes – The clearing agent must have user credentials to access the KRA Simba system. The website can only be accessed using Microsoft internet explorer version 5.0 and above.

Timeframe – 20 min

Pay tax and concession fee (45)

Entity – KRA/Clearing agent

Timeframe – 1 day

Obtain passed entry (46)

Entity – KRA/Clearing agent

Timeframe – 10 min

OBTAIN PASSED CLEARANCE ENTRY Submit request for consignment inspection by KEPHIS (47)

Entity - KEPHIS/Plant inspection unit

#### Requirements -

- 1. Plant import permit/clearance entry
- 2. Phytosanitary certificate
- 3. Notice to import Form SR14
- 4. ISTA (International Seed Testing Association) certificate
- 5. Invoice

Note - If the seeds were not grown in the country of export, a copy of a phytosanitary certificate will be required from the country of origin of the seed, as well as an original phytosanitary certificate from the country of export. Consignment inspection by KEPHIS (48)

## Entity – KEPHIS

Requirements –

- 1. Physical presence of the clearing agent.
- 2. Consignment to be imported

Timeframe – 1 Hour

Note - KEPHIS will stamp the customs entry to indicate clearance and retain the original Plant Import Permit, ISTA certificate and phytosanitary certificate(s).

If the consignment does not meet the phytosanitary requirements, it can be treated, destroyed or shipped back to the country of origin at the expense of the importer.

The KEPHIS inspector will also draw samples of seeds from the consignment, as per the ISTA regulations, chapter 2, for analysis prior to issuance of a seed testing certificate. This can take up to two weeks. Submit clearance documents for verification (49)

### Entity – KRA

#### Requirements -

- 1. Stamped plant import permit
- 2. Prior release approval
- 3. Release order
- Clearance entry 4.
- 5. Air waybill
- Phytosanitary certificate 6.
- 7. Certificate of conformity/compliance
- 8. Invoice

#### Time frame – 10 min

Note - If the seeds were not grown in the country of export, a copy of a phytosanitary certificate will be required from the country of origin of the seed, as well as an original phytosanitary certificate from the country of export.

Collect allocation for verification (50)

Entity – KRA/Clearing agent

Note - The entry is stamped at the back by the Head Verification Officer to indicate allocation for verification.

Physical verification of consignment (51)

Collect clearance documents approved by head verification officer (52)

**Obtain customs** verification officer's

Obtain handling Pay for handling shed invoice (54) shed charges (55) approval (53) Verification of Obtain customs consignment and Obtain delivery border control clearance notification (56) approval (57) documents (58)

Submit certificate of conformity for validation (59)

Submit documents for KEBS clearance (60)

KEBS verification of consignment (61)

Obtain KEBS clearance (62)

OBTAIN KEBS RELEAS





OBTAIN PORT HEALTH SERVICE RELEASE